home theatre seating by Palliser[®]

Dual omfort

Combined with the recline, lighting and accessories

feature offers an additional way to customize comfort.

of our Home Theatre Seating, the power headrest

Smooth operation allows for infinite recline and

headrest positioning at the touch of a button.



5E LHF Arm, RHF Wedge, Power Recliner with Power Headrest / 7E RHF Wedge, Power Recliner with Power Headrest / **3E RHF Arm, Power Recliner with Power Headrest**

LED Lights & Cupholders

- Independent operation of recline and power headrest
 - USB charger
- 2 memory buttons for your favourite positions
- 7 selections for colour with 3 intensity levels for cupholders and ground lighting



Tray Table & Grommets Keep it handy on the removable tray table.

For use with tray tables, wine

holder, LED flex light, tablet

LED Lights & Cupholders Ground lighting will always match the colour and

intensity that is set on the

Wireless Bass Shaker Feel the sound with an acclaimed low-frequency audio transducer.

Grommets Only

holder.

cupholder



In-arm Storage Store your table, tablet or remote when not in use.

STYLE

FEATURES

Cupholders Removable Cup

Cupholders

USB Charger

ACCESSORIES (SOLD & SHIPPED SEPARATELY)



Customized Comfort

BATTERY PACK 49001-BP-000A00 Compatible with all power pieces (one per piece)



BATTERY Y-CABLE 49001-YC-000A00



EXTRA TRAY TABLE 49001-TT-000A00 BLACK 49001-MT-000A00 METAL Compatible with all pieces that have been ordered with a grommet option



49001-IP-000A00 Compatible with all pieces that have been ordered with a grommet option



49001-FL-000A00 Compatible with all pieces that have been ordered with a grommet option

OPTIONS



HOLDER 49001-WH-000A00 Compatible with all pieces that have been ordered with a grommet option





41416 FLICKS

PALLISER

DIMENSIONS SHOWN AS WIDTH X DEPTH X HEIGHT. SPECIFICATIONS ARE CORRECT AT TIME OF PRINTING AND ARE SUBJECT TO CHANGE WITHOUT NOTICE. LHF – LEFT HAND FACING RHF – RIGHT HAND FACING IA – INSIDE ARM TO INSIDE ARM

> Chaise styling > Hardwood, softwood and engineered wood products; all joints pinned & glued for

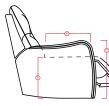
sinuous springs

wire springs

resilience foam > Back fill: blown fibre

> LED cupholder switch

for power operation



- (A) Seat Depth 21" / 53cm
- B Seat Height 20" / 51cm
- C Arm Height 26.25" / 67cm > Seat fill: 1.8 lb high

Features

- > In-arm storage > Power recline & headrests
- > LED Lights & Cupholders

Options

- > Wireless Bass Shaker
- > Grommets for use with
- accessories > Tray Table & Grommets

- Accessories > Battery pack
- > Battery Y-Cable
- > Tablet holder
- > Extra Tray Table > LED Flex Light
- > Wine Glass Holder

BATTERY PACKS are not recommended for use with LED / USB options



7E RHF Wedge,

Power Recliner

97 x 107 x 109cm

38 x 42 x 43"

uniformity & strength > Back: 11 or 12 gauge 39 x 42 x 43" > Seat: 8 gauge sinuous IA: 23" / 58cm





76 x 107 x 109cm

3E RHF Arm.

Power Recliner

76 x 107 x 109cm

30 x 42 x 43"



4E Armless Loveseat, Power Recliner 46 x 42 x 43" 117 x 107 x 109cm





5E LHF Arm, RHF Wedge, Power Recliner 46 x 42 x 43" 117 x 107 x 109cm IA· 23" / 58cm

6E RHF Arm, LHF Wedge, Power Recliner 46 x 42 x 43" 117 x 107 x 109cm IA· 23" / 58cm

8E Armless Power Recliner 23 x 42 x 43" 58 x 107 x 109cm

9E LHF Wedge, Power Recliner 38 x 42 x 43"

97 x 107 x 109cm



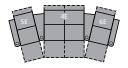
3 Seats Straight (1E/3E/3E) 99 x 68" / 251 x 173cm

	1E		4E		Η	1E	h
0		0			0		0

4 Seats Straight (1E/4E/1E) 122 x 68" / 310 x 173cm



3 Seats Curved (5E/7E/3E) 114 x 74" / 290 x 188cm



4 Seats Curved (5E/4E/6E) 137 x 74" / 348 x 188cm

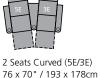
For more information, go to palliser.com





2 Seats Straight (1E/3E)

4 Seats Straight (1E/3E/3E/3E) 130 x 68" / 330 x 173cm



4 Seats Curved (5E/7E/7E/3E) 150 x 78" / 381 x 198cm